

## Mississippi Timber Price Report

4<sup>th</sup> Quarter 2020 January 5, 2021



The **Mississippi Timber Price Report** provides a picture of timber market activity showing regional and statewide stumpage prices for common forest products. **This report should only be used as a guide to help individuals monitor timber market trends. The average price should not be applied as fair market value for a specific timber sale because many variables influence actual prices each landowner will receive.** This report and historical timber prices are available by contacting your local county Extension office or at <u>www.extension.msstate.edu/forestry/forest-economics/timber-prices</u>.

**How are prices obtained?** This report used data from 106 timber sales conducted and reported across Mississippi during 4<sup>th</sup> quarter 2020. Reporters include forest product companies, logging contractors, consulting foresters, landowners, and other natural resource professionals.

Are you interested in becoming a cooperative price reporter or do you want more information about the Mississippi Timber Price Report? Please contact Marc Measells at <u>mkm2@msstate.edu</u> or at 662-325-3550 for more information.

## **Price Trends**

As we wrap up 2020 with the uncertainties and volatility caused by COVID-19, we look forward to improved timber markets. As predicted, supply and demand relationships improved during the 4<sup>th</sup> quarter resulting in some price stability and increases. Prices typically improve during the 4<sup>th</sup> quarter as wetter weather conditions return. The 4<sup>th</sup> quarter statewide stumpage prices for pine products are in Table 1 and hardwood products are in Table 2. Figures reflect 10-year statewide average price trends.

Compared to the 3<sup>rd</sup> quarter, statewide average prices increased (0.7% to 37.8%) during the 4<sup>th</sup> quarter for all product classes. However, prices decreased for some product classes in some regions. Timber sales seem to have increased over the 4<sup>th</sup> quarter compared to the remainder of the year. Despite record lumber prices during 2020, our abundant oversupply of standing timber continues to be the main contributor to our stumpage prices.

The housing market continued its upward trend since reductions in March and April. Additionally, the unemployment rate, although still high, has continually decreased since April. As the housing market and unemployment rates continue to improve, timber markets may begin to recover. However, exports of logs and lumber were still down compared to the previous year. Keep in mind, we still face an enormous overabundant supply of standing timber in Mississippi which will restrain stumpage price moving forward.

Prices during the 1<sup>st</sup> quarter are expected to increase slightly, primarily due to our typical winter weather conditions. Most economic forecasters still expect the recovery to be slower, lasting throughout 2021. In addition to mill announcements last quarter, Hankins Timber announced a new sawmill near Elliott and Idaho Forest Products announced a new pine sawmill in Lumberton with startup planned by 2022. Additionally, mills just outside Mississippi have announced mill expansions which should benefit Mississippi landowners as well. The increased competition from these new mills are much needed!

	- iquation	quarter 2020 pine stumpage prices (\$100)						
Region		Pine Poles	Pine Sawtimber	Pine Plylogs	Pine Chip-n-Saw	Pine T-wood	Pine Pulpwood	
NW	Low	\$36.00	\$11.00	\$15.00	\$6.00	IND	\$1.00	
	Average	\$54.00	\$23.21	\$17.88	\$12.22	IND	\$2.59	
	High	\$70.00	\$38.00	\$22.00	\$20.56	IND	\$3.51	
NE	Low	IND	\$10.07	IND	\$7.00	\$2.00	\$0.35	
	Average	IND	\$20.77	IND	\$12.80	\$6.71	\$3.09	
	High	IND	\$31.00	IND	\$20.44	\$9.00	\$5.00	
SW	Low	\$35.00	\$14.00	\$17.00	\$8.00	\$1.00	\$1.00	
	Average	\$38.14	\$23.96	\$19.64	\$13.39	\$2.38	\$4.41	
	High	\$40.00	\$35.27	\$23.00	\$19.00	\$3.50	\$7.50	
SE	Low	\$35.00	\$9.00	\$15.00	\$10.00	\$2.00	\$1.40	
	Average	\$40.00	\$21.33	\$21.40	\$13.28	\$4.50	\$4.08	
	High	\$45.00	\$28.00	\$27.00	\$16.84	\$8.00	\$6.00	
Statewide	Low	\$35.00	\$9.00	\$15.00	\$6.00	\$1.00	\$0.35	
	Average	\$43.07	\$22.52	\$19.28	\$12.95	\$4.05	\$3.54	
	High	\$70.00	\$38.00	\$27.00	\$20.56	\$9.00	\$7.50	

 Table 1: Mississippi 4<sup>th</sup> quarter 2020 pine stumpage prices (\$/ton)\*\*.

\* IND = Insufficient or No Data Reported.

\*\* Product classes are often subdivided into small, medium, and large categories. Prices vary according to size.

able 2. Mississippi 4		quarter 2020 naruwoou stumpage prices (\$/ton)**.						
		Oak	Mixed Hardwood	Hardwood				
Region		Sawtimber	Sawtimber	Pulpwood	Crossties			
	Low	\$30.00	\$10.00	\$2.00	IND			
NW	Average	\$37.88	\$28.21	\$7.72	IND			
	High	\$50.00	\$40.00	\$14.00	IND			
	Low	\$15.00	\$7.21	\$0.35	IND			
NE	Average	\$34.50	\$26.97	\$5.23	IND			
	High	\$56.00	\$45.43	\$12.50	IND			
	Low	\$22.00	\$12.00	\$1.00	IND			
SW	Average	\$34.80	\$26.86	\$3.23	IND			
	High	\$48.00	\$50.00	\$6.04	IND			
	Low	\$26.67	\$10.66	\$1.00	IND			
SE	Average	\$33.56	\$21.53	\$5.50	IND			
	High	\$40.00	\$30.00	\$10.00	IND			
	Low	\$15.00	\$7.21	\$0.35	\$20.00			
Statewide	Average	\$35.59	\$26.65	\$5.34	\$25.00			
	High	\$56.00	\$50.00	\$14.00	\$30.00			

 Table 2: Mississippi 4<sup>th</sup> quarter 2020 hardwood stumpage prices (\$/ton)\*\*.

\*IND = Insufficient or No Data Reported.

\*\* Product classes are often subdivided into small, medium, and large categories. Prices vary according to size.

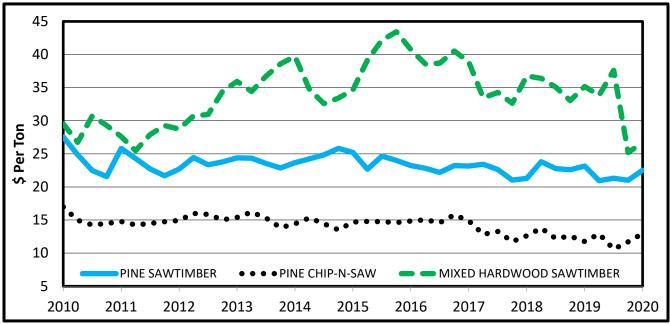
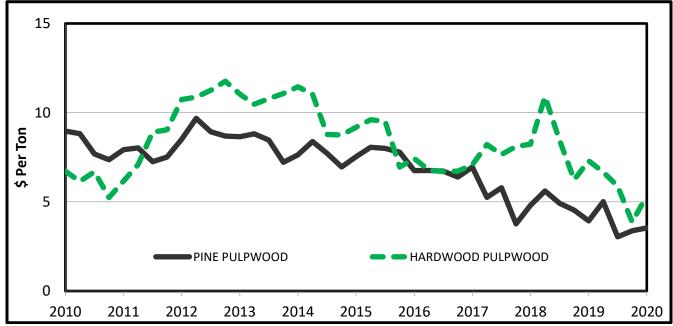


Figure 1: Average Mississippi pine sawtimber, pine chip-n-saw, and mixed hardwood sawtimber stumpage prices (\$/ton) for 4<sup>th</sup> quarter 2010 through 4<sup>th</sup> quarter 2020.\*

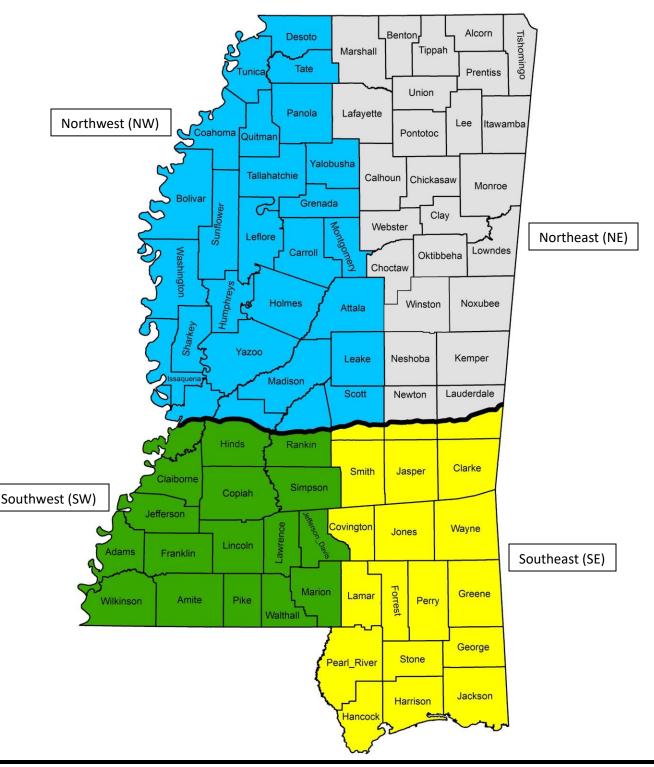
\*Prices from 2010-2017 are from Timber Mart-South. 2018-current prices are from Mississippi State University Extension.

Figure 2: Average Mississippi pine and hardwood pulpwood stumpage prices (\$/ton) for 4<sup>th</sup> quarter 2010 through 4<sup>th</sup> quarter 2020.\*



\*Prices from 2010-2017 are from Timber Mart-South. 2018-current prices are from Mississippi State University Extension.

\*Timber-Mart South (TMS), Inc. has more detailed data available by subscription that contains values for other timber products not included in this report. TMS is compiled and produced at the Center for forest Business, Warnell School of Forest Resources, University of Georgia, under contract with the Frank W. Norris Foundation, a non-profit corporation serving the forest products industry. See http://WWW.TMARTSOUTH.COM/ for information on subscriptions.



## **Mississippi Timber Price Report Regions**

Mississippi State University is an equal opportunity institution. Discrimination in university employment, programs, or activities based on race, color, ethnicity, sex, pregnancy, religion, national origin, disability, age, sexual orientation, genetic information, status as a U.S. veteran, or any other status protected by applicable law is prohibited. For more information, please contact the Office of Compliance and Integrity, 56 Morgan Avenue, P.O. 6044, Mississippi State, MS 39762.